





Red

Enough space to put cups and saucers separately and still close to each other. Thin steel rods with given enough space helps keep all crockery dry. Proper space between two saucers so that it does not break even if they are handled without much care.

CUP & S	AUCER BASKET	
Width	375, 425, 475, 525	(mm)
Depth	505, 555	(mm)
Height	100	(mm)
Width	15, 17, 19, 21	(inch)
Depth	20, 22	(inch)
Height	4	(inch)





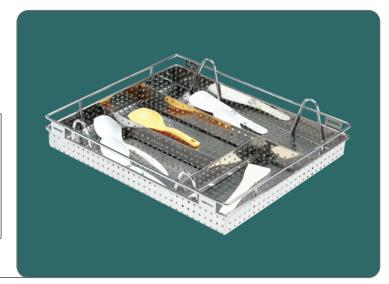


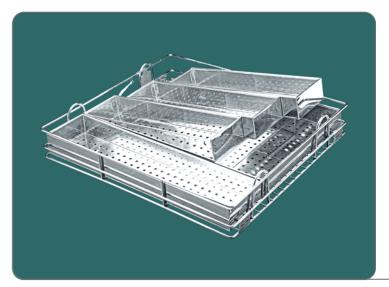
Red



CUP & S	AUCER BASKET	
Width	375, 425, 475, 525	(mm)
Depth	505, 555	(mm)
Height	100	(mm)
Width	15, 17, 19, 21	(inch)
Depth	20, 22	(inch)
Height	4	(inch)

PERFORATED CUTLERY BASKET 375, 425, 475, 525 Width (mm) Depth 505, 555 (mm) Height 100 (mm) Width 15, 17, 19, 21 (inch) 20, 22 Depth (inch) Height 4 (inch)






PERFOR	RATED BOX CUTLERY BASKET	
Width	375, 425, 475, 525	(mm)
Depth	505, 555	(mm)
Height	100	(mm)
Width	15, 17, 19, 21	(inch)
Depth	20, 22	(inch)
Height	4	(inch)








DISH BA	SKET	
Width	375, 425, 475, 525	(mm)
Depth	505, 555	(mm)
Height	150	(mm)
Width	15, 17, 19, 21	(inch)
Depth	20, 22	(inch)
Height	6	(inch)

THALI B	ASKET	
Width	375, 425, 475, 525	(mm)
Depth	505, 555	(mm)
Height	200	(mm)
Width	15, 17, 19, 21	(inch)
Depth	20, 22	(inch)
Height	8	(inch)





PLAIN B	ASKET	
Width	375, 425, 475, 525	(mm)
Depth	505, 555	(mm)
Height	100, 150, 200	(mm)
Width	15, 17, 19, 21	(inch)
Depth	20, 22	(inch)
Height	4, 6, 8	(inch)

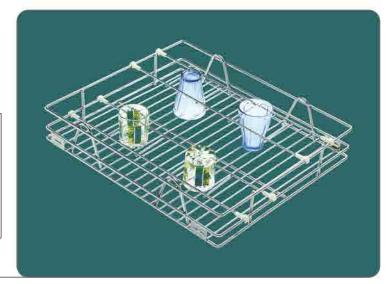


Red ___



PARTIT	ON BASKET	
Width	375, 425, 475, 525	(mm)
Depth	505, 555	(mm)
Height	100, 150, 200	(mm)
Width	15, 17, 19, 21	(inch)
Depth	20, 22	(inch)
Height	4, 6, 8	(inch)

GLASS E	BASKET	
Width	375, 425, 475, 525	(mm)
Depth	505, 555	(mm)
Height	100	(mm)
Width	15, 17, 19, 21	(inch)
Depth	20, 22	(inch)
Height	4	(inch)

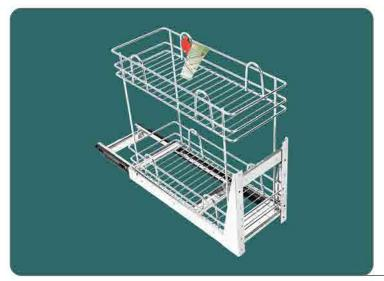




BOTTLE	BASKET	
Width	375, 425, 475, 525	(mm)
Depth	505, 555	(mm)
Height	150	(mm)
Width	15, 17, 19, 21	(inch)
Depth	20, 22	(inch)
Height	6	(inch)







GRAIN PULL OUT WITH S.S. FRAME 2 SELF

Width	300, 200, 150	(mm)
Depth	505, 550	(mm)
Height	425	(mm)
Width	12, 8 , 6	(inch)
Depth	20, 22	(inch)
Height	17	(inch)



Width	300, 200, 150	(mm)
Depth	505, 550	(mm)
Height	600	(mm)
Width	12, 8, 6	(inch)
Depth	20, 22	(inch)
Height	24	(inch)









Green


Every cutlery has its own space according to its shape and size. Place them conveniently in perforated steel sheet that keeps air come and go. This help cutlery remain dry and clean all the time.

PERFORATED CUTLERY BASKET

Width	375, 425, 475, 525	(mm)
Depth	505, 555	(mm)
Height	100	(mm)
Width	15, 17, 19, 21	(inch)
Depth	20, 22	(inch)
Height	4	(inch)




Green I




CUP & SAUCER BASKET 375, 425, 475, 525 Width (mm) 505, 555 (mm) Depth 100 (mm) Height Width 15, 17, 19, 21 (inch) 20, 22 (inch) Depth Height 4 (inch)

PERFORATED CUTLERY BASKET Width 375, 425, 475, 525

Width	375, 425, 475, 525	(mm)
Depth	505, 555	(mm)
Height	100	(mm)
Width	15, 17, 19, 21	(inch)
Depth	20, 22	(inch)
Height	4	(inch)

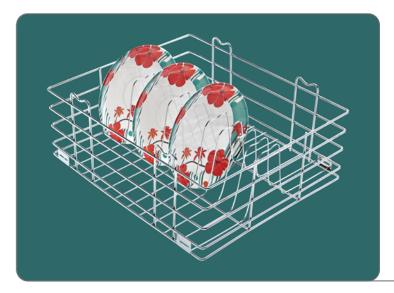




DISH BA	SKET	
Width	375, 425, 475, 525	(mm)
Depth	505, 555	(mm)
Height	150	(mm)
Width	15, 17, 19, 21	(inch)
Depth	20, 22	(inch)
Height	6	(inch)



Green



THALI B	ASKET	
Width	375, 425, 475, 525	(mm)
Depth	505, 555	(mm)
Height	200	(mm)
Width	15, 17, 19, 21	(inch)
Depth	20, 22	(inch)
Height	8	(inch)

PLAIN BASKET Width 375, 425, 475, 525 (mm) Depth 505, 555 (mm) 100, 150, 200 Height (mm) Width 15, 17, 19, 21 (inch) 20, 22 (inch) Depth 4, 6, 8 (inch) Height

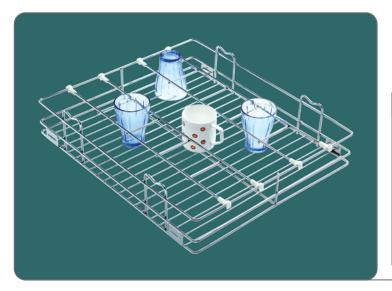




PARTITI	ON BASKET	
Width	375, 425, 475, 525	(mm)
Depth	505, 555	(mm)
Height	100, 150, 200	(mm)
Width	15, 17, 19, 21	(inch)
Depth	20, 22	(inch)
Height	4, 6, 8	(inch)




Green



GLASS E	BASKET	
Width	375, 425, 475, 525	(mm)
Depth	505, 555	(mm)
Height	100	(mm)
Width	15, 17, 19, 21	(inch)
Depth	20, 22	(inch)
Height	4	(inch)

BOTTLE	BASKET	
Width	375, 425, 475, 525	(mm)
Depth	505, 555	(mm)
Height	150	(mm)
Width	15, 17, 19, 21	(inch)
Depth	20, 22	(inch)
Height	6	(inch)





GRAIN F	OLL OUT WITH S.S. FRAME 2 SELF

Width	300, 200, 150	(mm)
Depth	505, 550	(mm)
Height	425	(mm)
Width	12, 8 , 6	(inch)
Depth	20, 22	(inch)
Height	17	(inch)



Green



GRAIN PULL OUT WITH S.S. FRAME 3 SELF Width 300, 200, 150 (mm) Depth 505, 550 (mm) Height 600 (mm)

 Depth
 505, 550
 (mm)

 Height
 600
 (mm)

 Width
 12, 8, 6
 (inch)

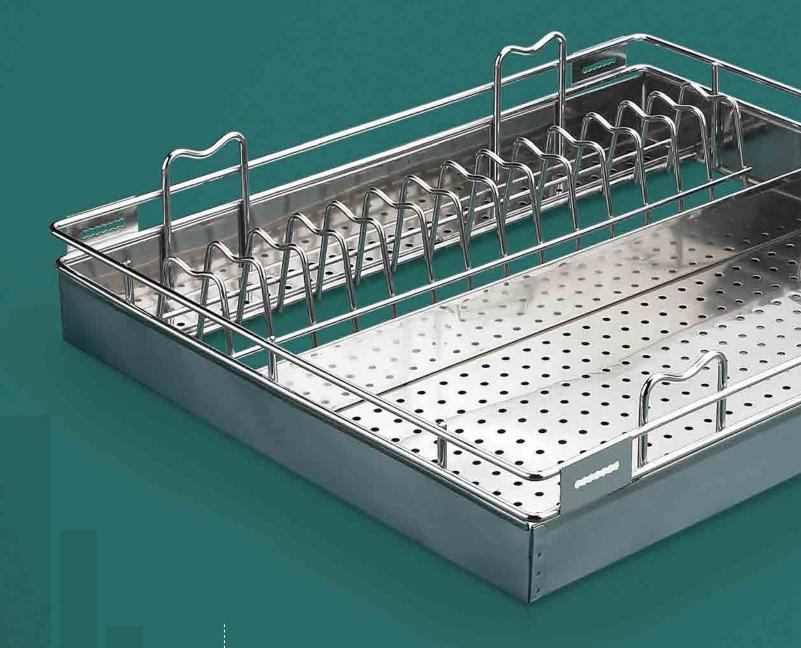
 Depth
 20, 22
 (inch)

 Height
 24
 (inch)









Yellow

Simply the most convenient way to store your precious sets of cup and saucers, this basket is made with precision to suite diverse sizes. If keeps the cutlery safe and protected, while giving you very easy and expedient access whenever you need them.

CUP & S	AUCER BASKET	
Width	375, 425, 475, 525	(mm)
Depth	505, 555	(mm)
Height	100	(mm)
Width	15, 17, 19, 21	(inch)
Depth	20, 22	(inch)
Height	4	(inch)



Yellow




PERFORATED CUP & SAUCER BASKET

Width	375, 425, 475, 525	(mm)
Depth	505, 555	(mm)
Height	100	(mm)
Width	15, 17, 19, 21	(inch)
Depth	20, 22	(inch)
Height	4	(inch)



Width	375, 425, 475, 525	(mm)
Depth	505, 555	(mm)
Height	100	(mm)
Width	15, 17, 19, 21	(inch)
Depth	20, 22	(inch)
Height	4	(inch)






PERFORATED DISH BASKET

Width	375, 425, 475, 525	(mm)
Depth	505, 555	(mm)
Height	150	(mm)
Width	15, 17, 19, 21	(inch)
Depth	20, 22	(inch)
Height	6	(inch)









PERFORATED THALIBASKET

Width	375, 425, 475, 525	(mm)
Depth	505, 555	(mm)
Height	200	(mm)
Width	15, 17, 19, 21	(inch)
Depth	20, 22	(inch)
Height	8	(inch)



Width	375, 425, 475, 525	(mm)
Depth	505, 555	(mm)
Height	100, 150, 200	(mm)
Width	15, 17, 19, 21	(inch)
Depth	20, 22	(inch)
Height	4, 6, 8	(inch)






PERFORATED PARTITION BASKET

Width	375, 425, 475, 525	(mm)
Depth	505, 555	(mm)
Height	100, 150, 200	(mm)
Width	15, 17, 19, 21	(inch)
Depth	20, 22	(inch)
Height	4, 6, 8	(inch)



Yellow



PERFORATED GLASS BASKET

Width	375, 425, 475, 525	(mm)
Depth	505, 555	(mm)
Height	100	(mm)
Width	15, 17, 19, 21	(inch)
Depth	20, 22	(inch)
Height	4	(inch)


PERFORATED BOTTLE BASKET

Width	375, 425, 475, 525	(mm)
Depth	505, 555	(mm)
Height	150	(mm)
Width	15, 17, 19, 21	(inch)
Depth	20, 22	(inch)
Height	6	(inch)









GRAIN TROLLY WITH S.S. FRAME

Width	375, 425, 475, 525	(mm)
Depth	505, 555	(mm)
Height	300	(mm)
Width	15, 17, 19, 21	(inch)
Depth	20, 22	(inch)
Height	12	(inch)



Blue



BOX VE	SETABLE BASKET	
Width	375, 425, 475, 525	(mm)
Depth	505, 555	(mm)
Height	150	(mm)
Width	15, 17, 19, 21	(inch)
Depth	20, 22	(inch)
Height	6	(inch)

GRAIN TROLLY WITH S.S. FRAME Width 375, 425, 475, 525 (mm) Depth 505, 555 (mm) Height 300 (mm) Width 15, 17, 19, 21 (inch) 20, 22 Depth (inch) Height 12 (inch)





FIX DOU	BLE PULL OUT	
Width	100, 150, 200	(mm)
Depth	505, 555	(mm)
Height	425	(mm)
Width	4, 6, 8	(inch)
Depth	20, 22	(inch)
Height	17	(inch)



Blue |



FIX TRIPLE PULL OUT Width 100, 150, 200 (mm) 505, 555 (mm) Depth (mm) Height 600 Width 4, 6, 8 (inch) 20, 22 (inch) Depth Height 24 (inch)



















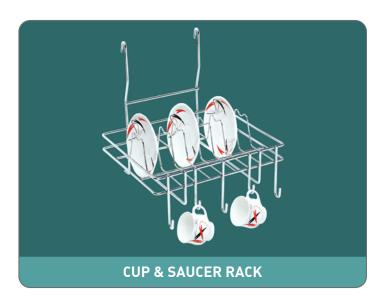


Blue I











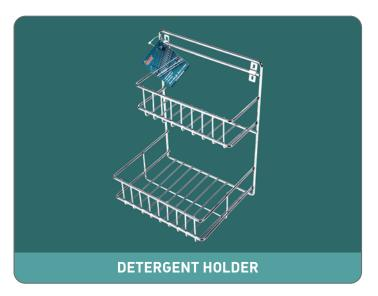















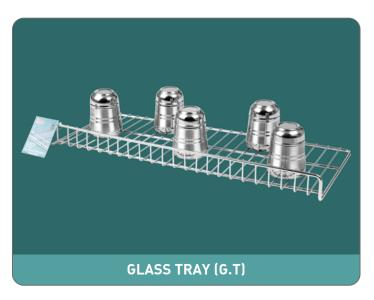



















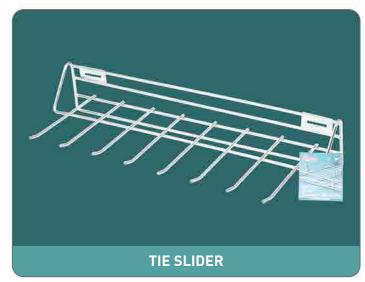













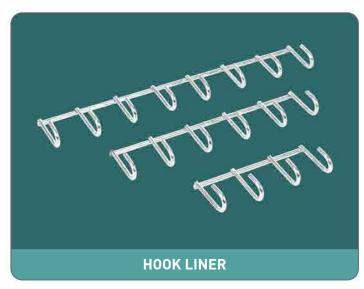




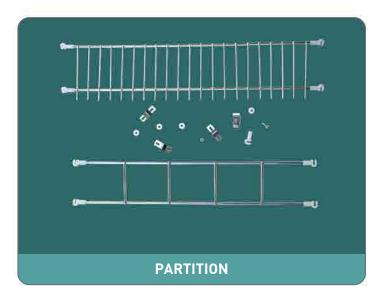


Blue I













Blue







SINGLE PULL OUT

Width	125, 175, 225	(mm)
Depth	505, 555	(mm)
Height	600	(mm)
Width	5, 7, 9	(inch)
Depth	20, 22	(inch)
Height	24	(inch)

D TRAY

Width	500, 600, 700, 800	(mm)
Depth	100	(mm)
Height	750	(mm)
Width	20, 24, 28, 32	(inch)
Depth	4	(inch)
Height	30	(inch)

CARROUSEL

Width	500, 600, 700, 800	(mm)
Depth	100	(mm)
Height	750	(mm)
Width	20, 24, 28, 32	(inch)
Depth	4	(inch)
Height	30	(inch)









BOX PACKING







PREM STEEL INDUSTRIES